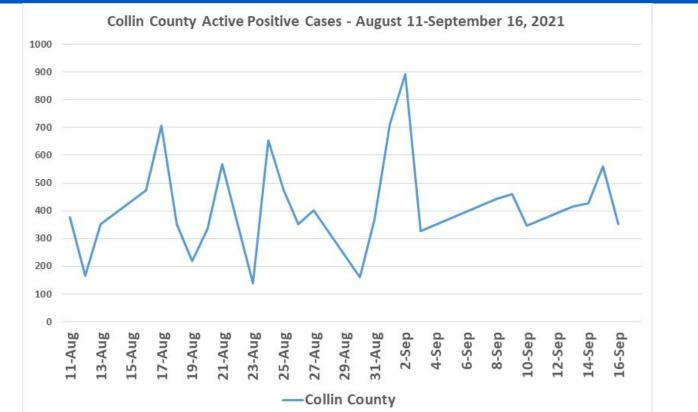


UPDATE

Health Services Update

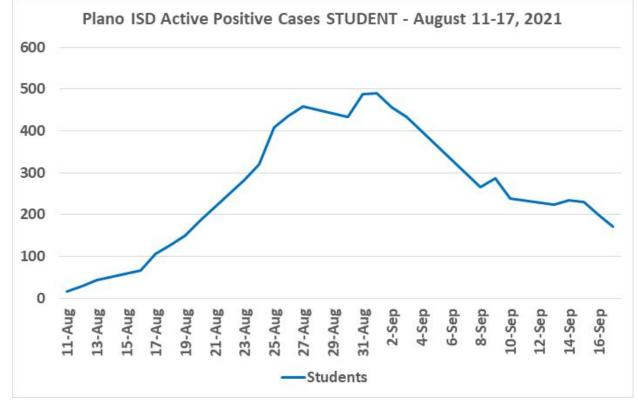
TEXAS



UPDATE

Health Services Update

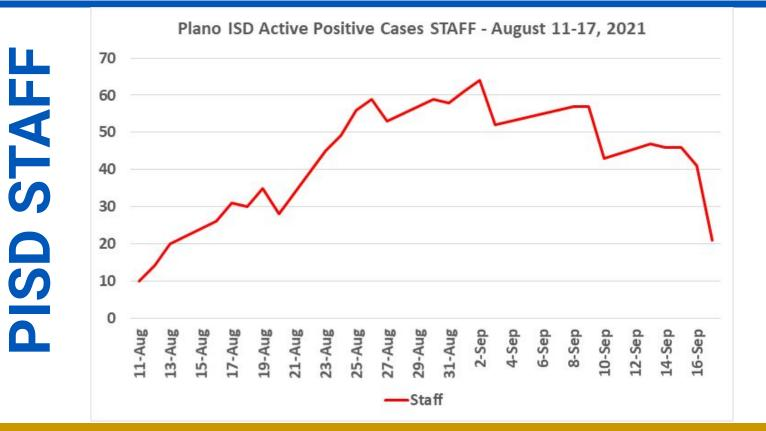
COLLIN COUNTY



UPDATE

Health Services Update

ENTS S



UPDATE

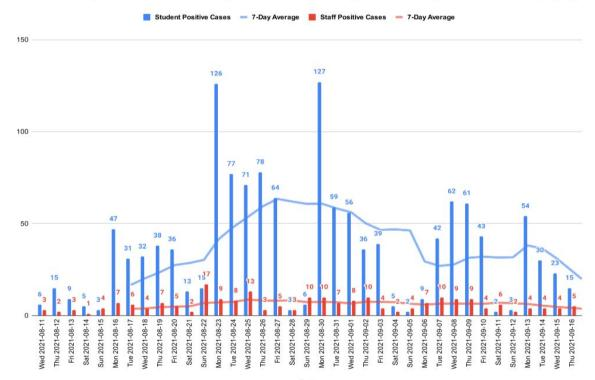
Health Services Update

Rolling 7-Day Average

2020-21 Daily COVID Positive Cases (Positive Cases Starting from First Day of School are Displayed)

UPDATE

Health Services Update



Date

Percent of Students/Staff Health Services Update



| | 9/1 Peak | 9/20 | Cumulative 9/20 |
|-----------------------------|----------|------|-----------------|
| # Active Positive | 490 | 160 | 1,255 |
| % Positive of Enrollment | 1.00% | .32% | 2.55% |

UPDATE

STAFF

| | 9/2 Peak | 9/20 | Cumulative 9/20 |
|-------------------------------|----------|------|-----------------|
| # Active Positive | 64 | 18 | 208 |
| % Positive of Campus Staff | 1.23% | .35% | 4.0% |



